360W Single Output Battery Charger

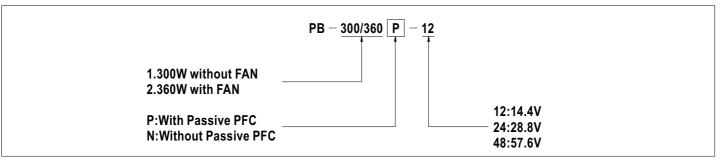
PB-360 series



Features:

- 3 stage charging
- AC 115/230VAC selected by switch
- Built-in passive PFC function compliance to EN61000-3-2 Class A (option)
- Protection: Reverse Polarity / Short circuit / Over voltage / Over temperature
- Charger for lead-acid batteries
- 2 color LED loading indicator
- · Low cost, High reliability
- FAN on/off control(Depends on charging current)
- 2 years warranty

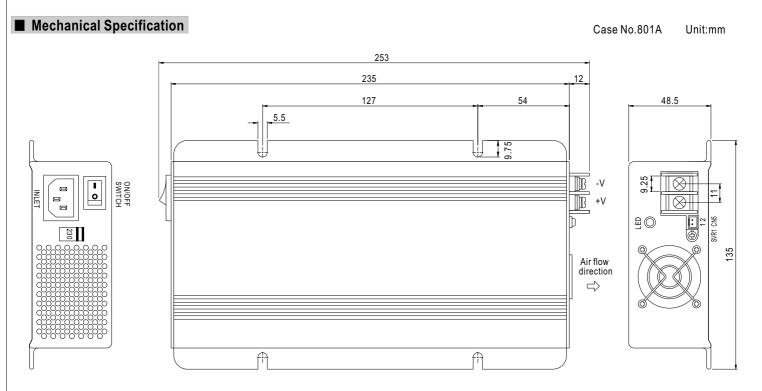
c**₹1**us CB_(except for 48V) C € (P type only)



SPECIFICATION

MODEL		PB-36012	PB-36024	PB-36048		
	BOOST CHARGE VOLTAGE	14.4V	28.8V	57.6V		
OUTPUT	FLOAT CHARGE VOLTAGE	13.6V	27.2V	54.4V		
	VOLTAGE ADJUSTABLE RANGE	13 ~ 14.7V	26 ~ 28.8V	26 ~ 58.6V		
	RECOMMENDED BATTERY CAPACITY(AMP HOURS)(Note 5)	80 ~ 200Ah	40 ~ 125Ah	20 ~ 65Ah		
	BATTERY TYPE	Open & Sealed Lead Acid				
	OUTPUT CURRENT	24.3A	12.5A	6.25A		
INPUT	VOLTAGE RANGE	90 ~ 132VAC / 180 ~ 264VAC selected by switch				
	FREQUENCY RANGE	47 ~ 63Hz				
	EFFICIENCY (Typ.)	85%	86%	87%		
	POWER FACTOR (Typ.)	>0.65 (with P type) at 230VAC				
	AC CURRENT (Typ.)	7A/115VAC 3.5A/230VAC				
	INRUSH CURRENT (Typ.)	COLD START 60A				
	LEAKAGE CURRENT	<3.5mA/240VAC				
		90 ~ 110% rated output current				
	OVERLOAD	Protection type : Constant current limiting, recovers automatically after fault condition is removed				
	REVERSE POLARITY	By internal fuse				
PROTECTION	OVED VOLTA OF	16 ~ 18V	31 ~ 35V	59 ~ 64V		
	OVER VOLTAGE	Protection type: Shut down o/p voltage,	re-power on to recover			
	OVER TEMPERATURE	Protection type : Automatically derate charge current until zero				
UNCTION	REMOTE CONTROL (CN5)	Open: Normal work Short: Stop Charging				
	WORKING TEMP.	-20 ~ +60°C (Refer to output load derating curve)				
	WORKING HUMIDITY	20 ~ 90% RH non-condensing				
ENVIRONMENT	STORAGE TEMP., HUMIDITY	-40 ~ +85°C, 10 ~ 95% RH				
	TEMP. COEFFICIENT	±0.05%/°C (0 ~ 45°C)				
	VIBRATION	10 ~ 500Hz, 2G 10min./1cycle, 60min. each along X, Y, Z axes				
	SAFETY STANDARDS	IEC60335-2-29 CB Approved by TUV(except for 48V), UL60950-1 Approved				
SAFETY &	WITHSTAND VOLTAGE	I/P-O/P:3KVAC I/P-FG:1.5KVAC O/P-FG:0.5KVAC				
EMC	ISOLATION RESISTANCE	I/P-O/P, I/P-FG, O/P-FG:100M Ohms/500VDC				
(Note 4)	EMI CONDUCTION & RADIATION	Compliance to EN55022 (CISPR22) Class B				
	HARMONIC CURRENT	Compliance to EN61000-3-2,-3 (only P type)				
	EMS IMMUNITY	Compliance to EN61000-4-2,3,4,5,6,8,11; ENV50204, EN55024, light industry level, criteria A				
	MTBF	115.8Khrs min. MIL-HDBK-217F (25℃)				
OTHERS	DIMENSION	253*135*48.5mm(L*W*H)				
	PACKING	1.5Kg; 6pcs/10Kg/0.95CUFT				
NOTE	 All parameters NOT specially mentioned are measured at 230VAC input, rated load and 25°C of ambient temperature. Ripple & noise are measured at 20MHz of bandwidth by using a 12" twisted pair-wire terminated with a 0.1uf & 47uf parallel capacitor. Tolerance: includes set up tolerance, line regulation and load regulation. The power supply is considered a component which will be installed into a final equipment. The final equipment must be re-confirmed that it still meets EMC directives. This is Mean Well's suggested range. Please consult your battery manufacturer for their suggestions about maximum charging current limitation. 					

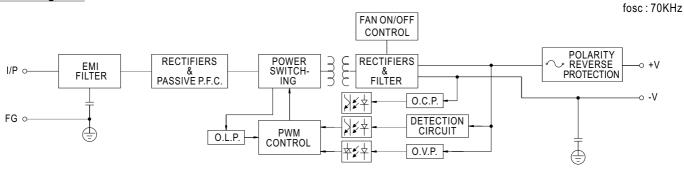
360W Single Output Battery Charger



Remote Control(CN5): JST B2B-XH or equivalent

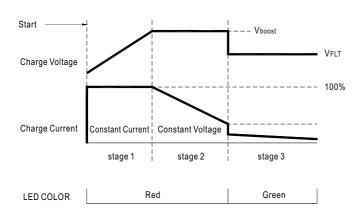
. ,		
Assignment	Mating Housing	Terminal
PIN1,2 Open: Normal work	JST XHP	JST SXH-001T-P0.6
PIN1,2 Short: Stop Charging	or equivalent	or equivalent



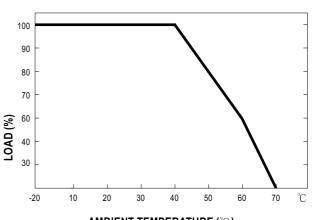


■ Charging Curve

■ Output Load VS Temperature



State	PB-360-12	PB-360-24	PB-360-48
Vboost	14.4V	28.8V	57.6V
VFLT	13.6V	27.2V	54.4V



AMBIENT TEMPERATURE ($^{\circ}$ C)