
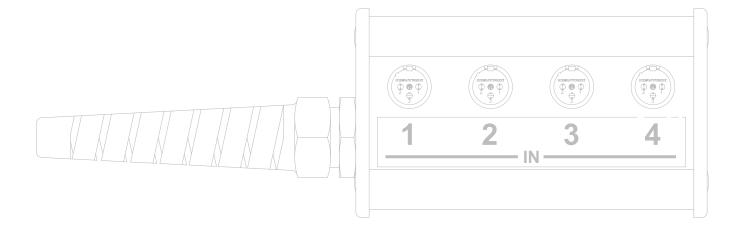


Product Guide | 2014/15





Content Pa	ge
TINY xlr Cable Connectors	4
TINY xlr Chassis Connectors and Adapters	6
1/4'' Vertical Jacks	8
1/4" Phone Jacks	10
1/4" Phone Plugs	12
3.5 mm Phone Plugs, Cable Jacks and Adapter	14
Phono "RCA"	16
DIN Connectors	18
Patch Box & Stage Boxes	20
Dual Banana Plugs2	22



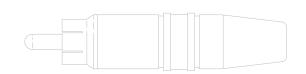
REAN®

With the brand REAN, the world's leading supplier of professional audio and video connectors – Neutrik AG – offers another interesting product range.

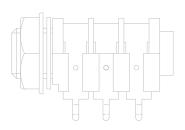
Excellent cost-performance ratio, attractive design and reliable functionality are the strengths of REAN.

Based on long-time know-how audio and video connectors for professional applications are developed and produced on up to date production facilities. An efficient logistics system and a global sales network make a high availability and short delivery times possible. The REAN product range is an alternative solution for cost sensitive applications.

REAN a brand of Neutrik AG













TINY xlr Cable Connectors





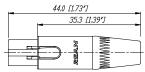




- 3, 4 and 5 pole versions available
- Easy to assemble
- Robust metal housing with best flex relief
- Shielded system high noise immunity and EMI protection
- Intuitive and rugged locking mechanism provides secure locking system
- Millionfold proven chuck type strain relief up to 4.00 mm cable diameter

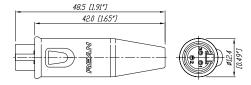
- Keyed insert and strain relief to avoid mispositioning/ rotation of insert respectively cable
- RT*FC-B-W: optional sealing boot (patent pending) for water/sweat protection if mated with RT*MP
- RT*FCT-B: screw locking design for outstanding ruggedness – fits with common rear mountable connectors
- BRT-L: Accessory kit for cables from 4.00 5.00 mm

RT3FC-B





RT3FC-B-W



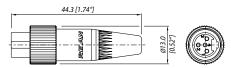
Female Pin-Layouts (front view)



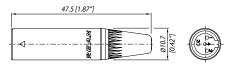




RT3FCT-B



RT3MC-B



Male Pin-Layouts (front view)







$T\ I\ N\ Y \quad x\ I\ r$

Ordering Information		
Type No.		Description
Cable conn	ectors	
Female	Male	
RT3FC-B	RT3MC-B	3 pole TINY cable connector, black metal shell, gold plated contacts

Female	Male	
RT3FC-B	RT3MC-B	3 pole TINY cable connector, black metal shell, gold plated contacts
RT4FC-B	RT4MC-B	4 pole TINY cable connector, black metal shell, gold plated contacts
RT5FC-B	RT5MC-B	5 pole TINY cable connector, black metal shell, gold plated contacts
RT*FC-B-D	RT*MC-B-D	TINY cable connector, black metal shell, gold plated contacts; bulk packed, to be ordered in multiples of 100 pcs.

Cable connectors female water resistant		
RT3FC-B-W	3 pole TINY female cable connector, black metal shell, water resistant boot, gold plated contacts	
RT4FC-B-W	4 pole TINY female cable connector, black metal shell, water resistant boot, gold plated contacts	
RT5FC-B-W	5 pole TINY female cable connector, black metal shell, water resistant boot, gold plated contacts	
RT*FC-B-W-D	TINY female cable connector, black metal shell, water resistant boot, gold plated contacts; bulk packed,	
	to be ordered in multiples of 100 pcs.	

Cable connectors female screw locking		
RT3FCT-B	3 pole TINY female cable connector with screw locking, black metal shell & nut, gold plated contacts	
RT4FCT-B	4 pole TINY female cable connector with screw locking, black metal shell & nut, gold plated contacts	
RT5FCT-B	5 pole TINY female cable connector with screw locking, black metal shell & nut, gold plated contacts	
RT*FCT-B-D	TINY female cable connector with screw locking, black metal shell & nut, gold plated contacts; bulk packed,	
	to be ordered in multiples of 100 pcs.	

Accessories	
BRT-L	Bushing and chuck for cable diameters 4.0 – 5.0 mm

Specification	RT*FC-B*/RT*MC-B*	RT*FCT-B*
Electrical		
Rated current per contact	< 5 A	< 5 A
Contact resistance	< 10 mΩ	$<$ 10 m Ω
Insulation resistance	> 1 GΩ	> 1 GΩ
Dielectric strength	> 500 V rms	> 500 V rms

Mechanical		
Lifetime	> 5'000 mating cycles	> 5'000 mating cycles
Cable O.D. range	2.0 - 4.0 mm	2.0 - 4.0 mm
Wiring	solder contacts	solder contacts
Max. wire size	0.22 mm ² / 24 AWG	0.22 mm ² / 24 AWG

Material		
Bushing	ABS	ABS
Contacts	female CuSn6 / male CuZn39Pb3	CuSn6
Contact plating	Au plated	Au plated
Insert	PA 6 30% GR	PA 6 30% GR
Shell (housing)	ZnAl4Cu1	ZnAl4Cu1
Shell plating	black	black
Strain relief	PVC	PVC
Protection boot	EPDM	=
Locking nut	-	Al, black anodized
Facilities		

Environment		
Operating temperature	-30°C to +85°C	-30°C to +85°C
Solderability	complies with IEC68-2-20	complies with IEC68-2-20









TINY xlr Chassis Connectors

TINY xlr Adapters







RT3MP

RT4MPR

- Front and rear mountable receptacles in 3, 4 and 5 pole design
- Watertight chassis connector, even in unmated condition
- RT*MP provides water resistant connection if mated with RT*FC-B-W
- Easy and fast solution to interconnect mini XLRs
- Rugged metal housing
- Mini XLR 3 pin to XLR-Male or XLR-Female

RT3MP





Panel Cutout



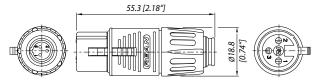
Male Pin-Layouts (front view)



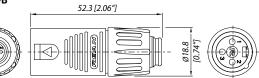




RA3FT-B



RA3MT-B



TINY xIr

Type No.	Description			
Chassis connec	itors			
RT3MP	3 pole TINY male chassis conne	ector, nickel metal housing, gold plated conta	acts, max. panel thickness: 6 mm	
RT4MP	4 pole TINY male chassis conne	ector, nickel metal housing, gold plated conta	acts, max. panel thickness: 6 mm	
RT5MP	5 pole TINY male chassis conne	ector, nickel metal housing, gold plated conta	acts, max. panel thickness: 6 mm	
RT*MP-D		TINY male chassis connector, nickel metal housing, gold plated contacts, max. panel thickness: 6 mm; bulk packed, to be ordered in multiples of 100 pcs.		
Chassis connec	tors rearmountable			
RT3MPR	3 pole TINY rearmountable, ma	le chassis connector, nickel metal housing, go	ld plated contacts, max. panel thickness: 3 mi	
RT4MPR	4 pole TINY rearmountable, ma	le chassis connector, nickel metal housing, go	ld plated contacts, max. panel thickness: 3 mi	
RT5MPR	5 pole TINY rearmountable, ma	le chassis connector, nickel metal housing, go	ld plated contacts, max. panel thickness: 3 mi	
RT*MPR-D	TINY rearmountable male chas	sis connector, nickel metal housing, gold plat	ted contacts, max. panel thickness: 3 mm;	
	bulk packed, to be ordered in	multiples of 100 pcs.		
Adapters				
RA3FT-B	3 pole adapter TINY male to fe	male XLR, black metall shell, gold plated con	tacts	
RA3MT-B	3 pole adapter TINY male to m	ale XLR, black metall shell, gold plated conta	cts	
Specificat	ion	Chassis connectors RT*MP*	Adapters RA*T-B	
Electrical				
Rated current pe	r contact	< 5 A	-	
Contact resistand	ce	< 10 mΩ	≤ 5 mΩ	
Insulation resista	nce	> 1 GΩ	> 1 GΩ	
Dielectric strengt	th	> 500 V rms	500 V rms	
Mechanical				
Lifetime		> 5'000 mating cycles	> 5'000 mating cycles	
Wiring		solder contacts	<u> </u>	
Max. wire size		0.22 mm ² / 24 AWG	-	
Material				
Contacts		CuZn39Pb3	female CuSn6 / male CuZn39Pb3	
Contact plating		Au plated	Au plated	
nsert		PA 6.6 30% GR	PA 6 30% GR	
Shell (housing)		ZnAl4Cu1	ZnAl4Cu1	
Shell plating		nickel	black	
Environment				
Operating tempe	erature	-30°C to +85°C	-20°C to +65°C	
بينانها مسملماني		annualing with IECCO 2 20		

complies with IEC68-2-20

Solderability





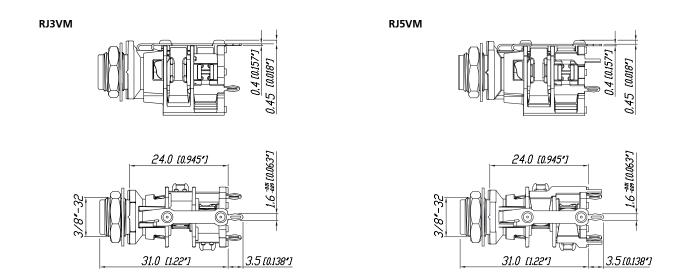




1 / 4 " Vertical Jacks



- Vertical PCB-mount Fit's widely used PCB layout of existing vertical jacks
- Space saving 1/4" jack enables highest packing density
- Circumferential contact arrangement provides reliable switching function
- Integrated body stop for the inserted 1/4" plug ensures best conductivity independent from mating tip shape
- Spring loaded ground contact maintains superior contact integrity



Ordering Information

Type No.	Description
1/4" Vertical Jack (bu	ulk packed, to be ordered in multiples of 100 pcs.)
RJ3VM	1/4" TRS Jack, vertical PCB, metal nose, with nut and washer, no normalling contacts
RJ5VM	1/4" TRS Jack, vertical PCB, metal nose, with nut and washer, with tip and ring normalling contacts
RJ3VM-D1	1/4" TRS Jack, vertical PCB D1, metal nose, with nut and washer, no normalling contacts
RJ5VM-D1	1/4" TRS Jack, vertical PCB D1, metal nose, with nut and washer, with tip and ring normalling contacts
RJ3VM-S	1/4" TRS Jack, with solder lugs, metal nose, with nut and washer, no normalling contacts
RJ5VM-S	1/4" TRS Jack, with solder lugs, metal nose, with nut and washer, with tip and ring normalling contacts
RJ3VI	1/4" TRS Jack, vertical PCB, plastic nose, with nut and washer, no normalling contacts
RJ5VI	1/4" TRS Jack, vertical PCB, plastic nose, with nut and washer, with tip and ring normalling contacts
RJ3VI-D1	1/4" TRS Jack, vertical PCB D1, plastic nose, with nut and washer, no normalling contacts
RJ5VI-D1	1/4" TRS Jack, vertical PCB D1, plastic nose, with nut and washer, with tip and ring normalling contacts
RJ3VI-S	1/4" TRS Jack, with solder lugs, plastic nose, with nut and washer, no normalling contacts
RJ5VI-S	1/4" TRS Jack, with solder lugs, plastic nose, with nut and washer, with tip and ring normalling contacts

Ordering Key

W/o SUFFIX: "-D1": "-S":

Specification

Electrical	
Rated current per contact	3 A
Contact resistance	< 10 mΩ
Insulation resistance	≥ 1 GΩ
Dielectric strength	500 V dc

Mechanical	
Lifetime	> 1'000 mating cycles
Insertion / withdrawal force	≤ 20 N / ≥ 10 N

Material	
Contacts	CuSn6
Contact plating	Ag
Shell (housing)	PA6 30% GR
Thread nose	ZnAl4Cu1

Environment	
Operating temperature	-20°C to +70°C
Solderability	complies with IEC68-2-20







1/4" Phone Jacks



NYS 216 Horizontal Jack



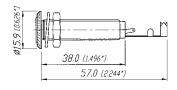
NYS 2202 Long Bushing



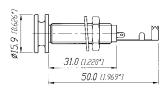
NYS 230 Open Jack

- Robust and reliable jacks in metal or plastic housing
- Horizontal and vertical PCB-mount
- Extra long-threaded bushing for thick panel and guitar bodies
- Plastic nut or chrome ferrule nut
- Kinked solder pins secure jack to PCB

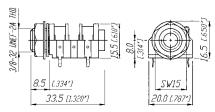
NYS 220



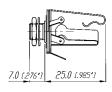
NYS 221



NYS 2162

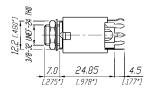


NYS 230





NYS 232



Type No.	Mono 2 pole	Stereo 3 pole	Description	Distance to PCI
1/4" long bus	shing jacks			
NYS 2202	•		Jack for thick panels, long-threaded bushing with washer and nut, full metal	=
NYS 2203		•	Jack for thick panels, long-threaded bushing with washer and nut, full metal	-
NYS 221		•	Jack with special design head for guitar strap, for thick panels,	_
			long-threaded bushing with washer and nut, full metal	
1/4" horizont	al jacks (all c	ontacts switche	ed)	
NYS 212		•	Plastic housing with washer and nut, solder tap version	-
NYS 2122	•		Plastic housing with washer and nut, solder tap version	_
NYS 215		•	With chrome ferrule nut	8.2 mm
NYS 2152	•		With chrome ferrule nut	8.2 mm
NYS 2152G	•		With chrome ferrule nut and gold contacts	8.2 mm
NYS 2152G-DI-U	•		Solder tap version with chrome ferrule nut, gold contacts, bulk packaging	-
NYS 216		•	Plastic housing with washer and nut	8.2 mm
NYS 216H		•	Plastic housing with washer and nut, half threaded nose	8.2 mm
NYS 2162	•		Plastic housing with washer and nut	8.2 mm
NYS 2162H	•		Plastic housing with washer and nut, half threaded nose	8.2 mm
NYS 216G		•	With gold contact	8.2 mm
NYS 218		•	With extra long contacts	15.0 mm
NYS 2182	•	•		15.0 mm
NYS 2102 NYS 219	•	•	With long contacts	12.5 mm
		•	With long contacts	
NYS 2192	•		With long contacts	12.5 mm
1/4" open jad				
NYS 229	•		2 contacts, with washer and nut, panel thickness 3.5 mm	
NYS 229L	•		2 contacts, with longer threaded nose, washer and nut,	
			panel thickness 6.5 mm, with 0.205" faston tabs	
NYS 230		•	3 contacts, with washer and nut, panel thickness 3.5 mm	=
1/4" vertical	jacks			
NYS 232		•	Plastic housing, metal washer and nut, with tip and ring normalling contacts	24.85 mm
Specifica	tion		Phone jacks	
Electrical				
Rated current			depends on mating con	nector
Contact resista	nce		depends on mating con	
nsulation resist			≥ 1 GΩ	
Dielectric streng			500 V dc	
Mechanical				
ifetime			> 1`000 mating cycl	es
nsertion/withd	rawal force		≤ 20 N / ≥ 10 N	
olderability			complies with IEC68-2	:-20
Operating temp	perature		-20°C to +70°C	
Material				
Housing/handle			Brass Ni / Thermoplas	stic
nsulation			Thermoplastic	









1/4"Phone Plugs







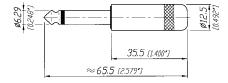
- All connectors according to EIA RS-453 / IEC 60603-11
- Short and long metal handles
- Plastic handle with flexible strain relief

• Commercial 1/4" plugs and adapters

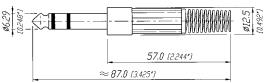
• Heavy duty cable clamp for best strain relief

- Available with nickel, gold and black plating
- Large cable outlet and solder tabs
- Right angle version
- "Silent switch" on plug finger helps eliminate "pop" during insertion and withdrawal

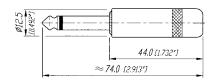
NYS 201



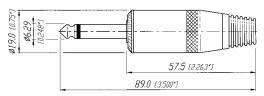
NYS 204



NYS 224



NYS 225



Part number coding:

B black handle

BG ... black handle, gold plated contacts S silent switch

G.... gold plated contacts

AG all gold, gold plated contacts and shell

GT gold plated tip contact

Plugs


ype No.	Mono 2 pole	Stereo 3 pole	Description		Cable O.D
// nlugs	short handle				_
YS 201	•		Short turned metal handle		6 mm
NYS 202		•	Short turned metal handle		6 mm
113 202			Short turned metal number		0 111111
	plastic handle				
NYS 203	•		Plastic handle with flexible strain relief		6 mm
IYS 204		•	Plastic handle with flexible strain relief		6 mm
/4" plugs	right angle				
NYS 207	•		Metal housing, plastic bushing		6 mm
NYS 207-2	•		Metal housing, red cover & plastic bushing		6 mm
NYS 208		•	Metal housing, plastic bushing		6 mm
/4" plugs	long handle				
NYS 224	•		Long polished diecast handle, no rivet		6 mm
NYS 224AG	•		With gold plated handle and contacts		6 mm
NYS 224BG	•		With black metal handle, gold plated contact	S	6 mm
NYS 224G	•		With gold plated contacts		6 mm
NYS 224GT	•		With gold plated tip contact		6 mm
IYS 224L	•		With large cable outlet		8 mm
NYS 224S	•		With tip switched to ground if not inserted (s		6 mm
IYS 224C-*	•		Diecast handle with coloured coding ring & re	ubber flex relief	6 mm
NYS 228		•	Stereo version of NYS 224		6 mm
NYS 228BG		•	With black metal handle, gold plated contact	:S	6 mm
NYS 228G		•	With gold plated contacts		6 mm
NYS 228GT	2 - red, 4 - yellow, 5 -	e groon 6 blue	With gold plated tip contact		6 mm
	e-red, 4-yellow, 5-	green, o-bide			
1/4" plugs	with large shell	for speaker ca			
/4" plugs NYS 225	with large shell	for speaker ca	Large metal handle, rubber bushing		8 mm
1/4" plugs NYS 225 NYS 225B	•	for speaker ca	Large metal handle, rubber bushing With black metal handle		8 mm
/4" plugs NYS 225 NYS 225B NYS 225L	_	for speaker ca	Large metal handle, rubber bushing With black metal handle With large cable outlet		8 mm 9 mm
· · ·	•	for speaker ca	Large metal handle, rubber bushing With black metal handle	silent)	8 mm
1/4" plugs NYS 225 NYS 225B NYS 225L NYS 225S	•	for speaker ca	Large metal handle, rubber bushing With black metal handle With large cable outlet	silent) Phone plugs	8 mm 9 mm
1/4" plugs NYS 225 NYS 225B NYS 225L NYS 225S	•	for speaker ca	Large metal handle, rubber bushing With black metal handle With large cable outlet	Phone	8 mm 9 mm
1/4" plugs NYS 225 NYS 225B NYS 225L NYS 225S Specific	•		Large metal handle, rubber bushing With black metal handle With large cable outlet	Phone	8 mm 9 mm 8 mm
1/4" plugs NYS 225 NYS 225B NYS 225L NYS 225S Specific	cation		Large metal handle, rubber bushing With black metal handle With large cable outlet	Phone plugs	8 mm 9 mm 8 mm
1/4" plugs NYS 225 NYS 225B NYS 225L NYS 225S Specific Electrical Rated currer	cation nt and contact resistance		Large metal handle, rubber bushing With black metal handle With large cable outlet	Phone plugs depends on mating conn	8 mm 9 mm 8 mm
/4 " plugs NYS 225 NYS 225B NYS 225L NYS 225S Pecific Electrical Rated currer Insulation re Dielectric str	cation nt and contact resistance rength		Large metal handle, rubber bushing With black metal handle With large cable outlet	Phone plugs depends on mating conn ≥ 1 GΩ	8 mm 9 mm 8 mm
1/4" plugs NYS 225 NYS 225B NYS 225L NYS 225S Specific Electrical Rated currer Insulation re Dielectric str Mechanica	cation nt and contact resistance rength		Large metal handle, rubber bushing With black metal handle With large cable outlet	Phone plugs depends on mating conn ≥ 1 GΩ	8 mm 9 mm 8 mm
I/4 " plugs NYS 225 NYS 225B NYS 225L NYS 225S Specific Electrical Rated currer Insulation re Dielectric str Mechanica Lifetime	cation t and contact resistance rength		Large metal handle, rubber bushing With black metal handle With large cable outlet	Phone plugs depends on mating conn ≥ 1 GΩ 500 V dc	8 mm 9 mm 8 mm
1/4" plugs NYS 225 NYS 225B NYS 225L NYS 225S Specific Electrical Rated currer nsulation re	cation ont and contact resistance rength		Large metal handle, rubber bushing With black metal handle With large cable outlet	Phone plugs depends on mating conn ≥ 1 GΩ 500 V dc 1'000 mating cycles	8 mm 9 mm 8 mm
/4" plugs IYS 225 IYS 225B IYS 225L IYS 225S Expecifical Electrical Electrical Electric structure of the control of the contro	cation ont and contact resistance rength		Large metal handle, rubber bushing With black metal handle With large cable outlet	Phone plugs depends on mating conn ≥ 1 GΩ 500 V dc 1`000 mating cycles complies with IEC68-2	8 mm 9 mm 8 mm
/4" plugs IYS 225 IYS 225B IYS 225L IYS 225L IYS 225S IP e cific Retrical Rated currer Insulation re Dielectric str Mechanica ifetime Rolderability Operating te	cation t and contact resistance rength l		Large metal handle, rubber bushing With black metal handle With large cable outlet	Phone plugs depends on mating conn ≥ 1 GΩ 500 V dc 1`000 mating cycles complies with IEC68-2	8 mm 9 mm 8 mm
/4" plugs NYS 225 NYS 225B NYS 225L NYS 225S Specific Electrical Rated currer Insulation re Dielectric str Mechanica Lifetime Solderability	cation t and contact resistance rength l		Large metal handle, rubber bushing With black metal handle With large cable outlet With tip switched to ground if not inserted (s	Phone plugs depends on mating conn ≥ 1 GΩ 500 V dc 1'000 mating cycles complies with IEC68-2 -20°C to +70°C	8 mm 9 mm 8 mm

Plugs









3.5 mm Phone Plugs

Cable Jacks & Adapters

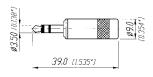




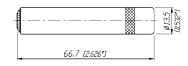
- Commercial 3.5 mm plugs
- All connectors according to EIA RS-453 / IEC 60603-11
- Heavy duty cable clamp for best strain relief
- Available with nickel and black plating
- Large cable outlet available

- Robust and reliable jacks (1/4" and 3.5 mm) in metal housing
- Heavy duty cable clamp
- Available with nickel and black plating
- 1/4" adapters to interconnect mono & stereo lines

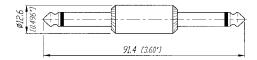
NYS 231



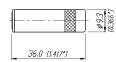
NYS 2202P



NYS 237



NYS 240



Type No. M	ono 2 pole S	Stereo 3 pole	Description			Cable O.D.
 1/4 " plug & jac	k adapters					
NYS 237	•		Mono plug adapter to mate sta	ndard 1/4" jacks, fu	II metal	-
NYS 239		•	Stereo plug adapter to mate standard 1/4" jacks, full metal		-	
NYS 236	•		Mono jack adapter to mate standard 1/4" plugs, full metal		_	
NYS 238		•	Stereo jack adapter to mate sta	, , ,		-
3.5 mm plugs				_		_
NYS 226	•		Metal handle with crimp strain	relief		4 mm
NYS 226B	•		With black metal handle		4 mm	
NYS 226BG	•		With black metal handle, gold p	lated contacts		4 mm
NYS 226G	•		With gold plated contacts			4 mm
NYS 226L	•		With large cable outlet			6 mm
NYS 227		•	3.5 mm plug to 1/4" stereo jack	adapter, all metal		-
NYS 231		•	Metal handle with crimp strain	•		4 mm
NYS 231B		•	With black metal handle			4 mm
NYS 231BG		•	With black metal handle, gold p	lated contacts		4 mm
NYS 231G		•	With gold plated contacts	natea contacto		4 mm
NYS 231L		•	With large cable outlet			6 mm
NYS 231LBG		•	With large cable outlet, black m	etal handle, gold ni	ated contacts	6 mm
NYS 231LL		•	With x-large cable outlet	ietai nandie, gold pi	ated contacts	8 mm
NYS 231BG-LL		•	With x-large cable outlet, black	metal handle, gold	plated contacts	8 mm
Cable jacks			1/4"	al bandla		C 100.100
NYS 2202P	•		1/4" mono cable jack with metal handle			6 mm
NYS 2203P		•	1/4" stereo cable jack with metal handle		6 mm	
NYS 240		•	3.5 mm stereo cable jack with r			4 mm
NYS 240BG		•	With black metal handle, gold p	lated contacts		4 mm
NYS 240L		•	With large cable outlet			6 mm
Specificat	ion		Cable Ja			Adapters
			3.5 mm	prugs		
Electrical						
Rated current			depends on mati	_	•	on mating connector
Contact resistanc			depends on mati	3	depends	on mating connector
Insulation resistar			≥ 1 G!			≥ 1 GΩ
Dielectric strengtl	h		500 V	dc		500 V dc
Mechanical						
Lifetime			1`000 mati	ng cycles	1`0	00 mating cycles
Solderability			complies with	IEC68-2-20	compl	ies with IEC68-2-20
Insertion/withdra	wal force		≤ 20 N /	≥ 10 N	compl	ies with IEC68-2-20
Operating temper	rature		-25°C to	+70°C	-	25°C to +70°C
Material						
Housing/handle	- Zinc Diecast	Ni/Au/black pla	ed 3.5 mm	plugs		•
	- Brass, Ni/bla	•	cable i			-
Insulation		1	Thermo			Thermoplastic
Contacts			Brass, Ni / A			ss, Ni / Au plated
Strain relief			Crimp type S	•	ыа	- Hu plateu
				•		
Part number codi		olack handle olack handle, gol	G gold plate plated contacts S silent swit		AG all gold, g GT gold plate	old plated contacts and sho d tip contact



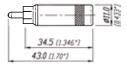


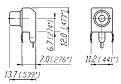
Phono ("RCA/Cinch")

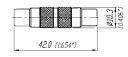


- Heavy duty phono plugs
- All metal
- Cable O.D. up to 7.2 mm
- Cable clamp or chuck type strain relief (NYS373*)
- Phono receptacle for PCB-mounting
- Phono to phono female adapter

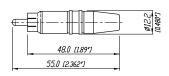
NYS 352 NYS 354 NYS 355







NYS 373-*



Ordering Information

Type No.	Description	Cable O.D.
Phono ("RCA/Cinch	")	
NYS 352	Phono plug	7.2 mm
NYS 352AG	Phono plug, all gold plated	7.2 mm
NYS 352B	Phono plug with black metal handle	7.2 mm
NYS 352BG	Phono plug with gold plated contacts and black metal handle	7.2 mm
NYS 352G	Phono plug with gold plated contacts	7.2 mm
NYS 354	Phono receptacle, PCB-mount, max. panel thickness 1.2 mm	-
NYS 355	Phono to phono female adapter	-
NYS 367-*	Phono chassis mount socket, gold plated contacts, color coding	=
NYS 372P	Phono jack with nickel plated contacts and handle	7.2 mm
NYS 372P-BG	Phono jack with gold plated contacts and black plated handle	7.2 mm
NYS 373-*	Phono plug with gold plated contacts, black chromium shell, chuck type strain relief	3.5 – 6.1 mm
	*) 0-black, 2-red, 4-yellow, 5-green, 6-blue, 9-white	

Specification

Electrical	
Rated current	depends on mating connector
Contact resistance	depends on mating connector
Insulation resistance	≥ 1 GΩ
Dielectric strength	500 V dc

Mechanical	
Lifetime	> 1`000 mating cycles
Solderability	complies with IEC68-2-20
Operating temperature	-25°C to +70°C

Material			
Housing/handle			Zinc diecast or Brass Ni / Au / black plated
Insulation			Thermoplastic
Contacts			Brass, Ni / Au plated
Strain relief	- Crimp	type SnCe plated	•
	- Chuck	tye (POM)	NYS 373
Part number coding:	B black handle BG black handle, gold plated contacts	G gold plated contact S silent switch	AG all gold, gold plated contacts and shell GT gold plated tip contact





DIN Connectors

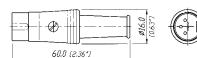




NYS 325

- Male cable connectors with rugged diecast shell
- Flexible bushing
- Gold or silver plated non-tarnishing contacts
- Heavy duty cable clamp
- Female receptacle, stamped housing
- Complete shielding with ground contact
- Nickel-plated shell

NYS 321



NYS 324





DIN Connectors

	nformation		
Type No.	Description	Cable O.D.	
DIN male cable	connectors		
NYS 321	3 pole, with silver plated contacts	5.0 mm	
NYS 321G	3 pole with gold plated contacts	5.0 mm	
NYS 322	5 pole, with silver plated contacts	5.0 mm	
NYS 322G	5 pole with gold plated contacts	5.0 mm	
NYS 322AG	5 pole with gold plated shell and contacts	5.0 mm	
NYS 323	7 pole, with silver plated contacts	5.0 mm	
NYS 323G	7 pole, with gold plated contacts	5.0 mm	
DIN female cha	ssis connectors		
NYS 324	3 pole, with silver plated contacts	-	
NYS 325	5 pole, with silver plated contacts	-	
NYS 326	7 pole, with silver plated contacts	-	
Specificat	ion	DIN connectors	
Electrical			
Rated current		depends on mating connector	
Contact resistanc	e	depends on mating connector	
Insulation resistar	nce	≥ 1 GΩ	
Dielectric strengtl	n	500 V dc	
Mechanical			
Lifetime		> 1`000 mating cycles	
Cable O.D.		5 mm	
Solderability		complies with IEC68-2-20	
Operating temper	rature	-25°C to +70°C	
Material			
	- Zinc diecast Ni/Au plated	•	
	- Zinc diecast Ni/Au plated - Steel, Ni plated	• NYS 324 / 325 / 326	
Housing/handle	·		
Material Housing/handle Insulation Contacts	·	NYS 324 / 325 / 326	

B black handle G.... gold plated contacts BG ... black handle, gold plated contacts S silent switch

Part number coding:

 $\begin{array}{lll} \mathsf{AG} \;\; \;\; \mathsf{all} \;\; \mathsf{gold}, \; \mathsf{gold} \;\; \mathsf{plated} \;\; \mathsf{contacts} \;\; \mathsf{and} \;\; \mathsf{shell} \\ \mathsf{GT} \;\;\; \;\; \mathsf{gold} \;\; \mathsf{plated} \;\; \mathsf{tip} \;\; \mathsf{contact} \end{array}$


Patch Box & Stage Boxes







Patch Box





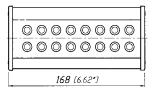
NYS-SSR-8



- "The Easy Way to Link your Audio System"
- 1/4" Patch box with 8 send/return moduls (split print)
- Metal housing reliable and robust
- Easy to assemble, simple to use

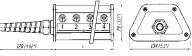
- Modular system for individual size and configuration
- Designed to be in an individual combination of connectors for "IN" and "OUT" and length
- Easy to assemble
- 3 pole XLR IDC receptacles eliminate stripping and tinning of wires
- Luminescent, self-adhesive labels for connector identification
- Extremely price competitive

NYS SSR-8



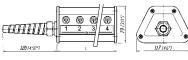


Type A



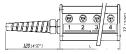
Type A	L
NSB1A	132 (5.2')
NSB2A	252 (9.93')
NSB3A	372 (14.65')
NSB4A	491 (19.33')

Type B



Type B	L
NSB1B	132 (5.2')
NSB2B	252 (9.93')
NSB3B	372 (14.65')

Type C





Type C	L
NSB1C	132 (5.2')
NSB2C	252 (9.93')
NSB3C	372 (14.65')

Ordering Information

Patch box	
NYS-SSR-8	1/4" patch box with 8 send/return moduls (split print)

Stage boxes – t	ype A	
NSB1A-8/4	Length 1, 8 IN (female/send) and 4 OUT (male/return)	
NSB2A-12/4	Length 2, 12 IN (female/send) and 4 OUT (male/return)	
NSB2A-20/4	Length 2, 20 IN (female/send) and 4 OUT (male/return)	
NSB3A-32/4	Length 3, 32 IN (female/send) and 4 OUT (male/return)	
NSB4A-40/4	Lenght 4, 40 IN (female/send) and 4 OUT (male/return)	
NSB4A-40/8	Lenght 4, 40 IN (female/send) and 8 OUT (male/return)	

Stage boxes – type	e B
NSB1B-8/0	Length 1, 8 IN (female/send)
NSB2B-12/4	Length 2, 12 IN (female/send) and 4 OUT (male/return)
NSB2B-16/0	Length 2, 16 IN (female/send)
NSB3B-20/4	Length 3, 20 IN (female/send) and 4 OUT (male/return)

Stage boxes – type (
NSB1C-8/0	Length 1, 8 IN (female/send)
NSB2C-12/4	Length 2, 12 IN (female/send) and 4 OUT (male/return)
NSB3C-20/4	Length 3, 20 IN (female/send) and 4 OUT (male/return)

(Supplied as disassembled set comprising of all hardware parts including plates, profiles, strain relief, endpieces and screws.)

Specification		1/4" patch box	Stage boxes	
Electrical				
Rated current	depends on mating connector	•	2 A	
Contact resistance	depends on mating connector	•	$<$ 5 m Ω	
Insulation resistance		≥ 1 GΩ	≥ 1 GΩ	
Dielectric strength		500 V dc	500 V dc	

Mechanical		
Lifetime	> 10'000 mating cycles	> 1'000 mating cycles
Insertion/withdrawal force	≤ 10 N / ≥ 10 N	≤ 10 N / ≥ 10 N
Multicore cable O.D.	-	15/20 mm
Applicable wire size	-	0.22 mm ² / 24 AWG and 0.14 mm ² / 26 AWG
Operating temperature	-25°C to + 70°C	-25°C to + 70°C

Material			
Housing		Aluminium	Aluminium
Quad plates		-	POM
End pieces		Thermoplastic	Thermoplastic
Contacts	Brass/Bronze	Ni plated	Au plated
Part number coding:	B black handle BG black handle, gold plated contact		AG all gold, gold plated contacts and shell GT gold plated tip contact

Dual Banana Plugs





Dual Banana Plugs



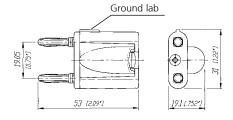
NYS 508-R



NYS 508-B

- Cable strain relief: teethed cable clamp featuring cable O.D. 6.0 10.5 mm
- Protection against electric shock: cable ends and plugs are completely covered in mated condition
- Gold plated contacts for tarnish resistance & long insertion life

NYS 508-*



Dual Banana Plugs

A					* 10 mm
Oro	ıerı	ına	ınto	rmat	ıon

Type No.	Description	Cable O.D.
Dual banana plugs		
NYS 508-R	Dual banana plug, red housing	6.0 – 10.5 mm
NYS 508-B	Dual banana plug, black housing	6.0 – 10.5 mm

Specification	Dual banana plug
Electrical	
Rated current	20 A
Insulation resistance	≥ 1 GΩ
Dielectric strength	500 V dc

Mechanical	
Lifetime	> 1`000 mating cycles
Operating temperature	-25°C to +50°C

Material	
Insulation	Thermoplastic
Contacts	Brass plated
Strain relief	Teethed cable clamp

Part number coding:		G gold plated contacts	AG all gold, gold plated contacts and shell
	BG black handle, gold plated contacts	S silent switch	GT gold plated tip contact

Liechtenstein (Headquarters)

NEUTRIK AG, Im alten Riet 143, 9494 Schaan T +423 237 24 24, F +423 232 53 93, neutrik@neutrik.com

Germany / Netherlands / Denmark / Austria

Neutrik Vertriebs GmbH, Felix-Wankel-Strasse 1, 85221 Dachau, Germany T +49 8131 28 08 90, info@neutrik.de

Great Britain

Neutrik (UK) Ltd., Westridge Business Park, Cothey Way Ryde, Isle of Wight PO33 1 QT T +44 1983 811 441, sales@neutrik.co.uk

France

Neutrik France SARL, Rue du Parchamp 13, 92100 Boulogne-Billancourt T +33 1 41 31 67 50, info@neutrik.fr

USA

Neutrik USA Inc., 4115 Taggart Creek Road, Charlotte, North Carolina, 28208 T +1 704 972 30 50, info@neutrikusa.com

Japan

Neutrik Limited, Yusen-Higashinihonbashi-Ekimae Bldg., 3-7-19 Higashinihonbashi, Chuo-ku, Tokyo 103 T +81 3 3663 47 33 mail@neutrik co in

Hong Kong

Neutrik Hong Kong LTD., Suite 18, 7th Floor Shatin Galleria Fotan, Shatin T +852 2687 6055, neutrik@neutrik.com.hk

China

Ningbo Neutrik Trading Co., Ltd., Shiqi Street, Yinxian Road West Fengjia Villiage, Yinzhou Area, Ningbo, Zhejiang; 315153 T +86 574 88250488 800, neutrik@neutrik.com.cn

India

Neutrik India Pvt. Ltd., Level 3, Neo Vikram, New Link Road, Above Audi Show Room, Andheri West, Mumbai, 400058 T +91 982 05 43 424, anklesaria@neutrik.com

Associated companies

Contrik AG

Steinackerstrasse 35, 8902 Urdorf, Switzerland T +41 44 736 50 10, contrik@contrik.ch

H. Adam GmbH

Felix-Wankel-Straße 1, 85221 Dachau, Germany T +49 08131 28 08-0, info@adam-gmbh.de

